
# **SLD MODULAR PRO 15W SPECIFICATION SHEET**





The SLD Modular-Pro Solar lighting range offers scalable lighting output from a modular solar lighting system. All Modular Pro Series systems combine premium components, quality construction and are built specifically to suit the application. The modern design of the SLD Modular-Pro Solar Light incorporates the solar panel, battery, and LED array into one post top mounted, streamlined, and efficient Solar fitting.

Outputs from 10w to 60w in either single or twin light heads are available. Constant output dusk to dawn, motion detected PIR sensor activated, or custom programmed lighting are available options. The use of premium Lifepo4 battery and intelligent lighting control combined with 5050 SMD LED's producing up to 190+ lumens per watt provide an exceptional light output from these solar luminaires.



Luminaire Height	3 - 5m
Lumen Output	2850 lm
LED Output	15W

Premium-grade modular solar lighting

Scalable lighting output

Constant output or PIR activated

Ideal for illuminating paths and cycleways

Preinstalled IOT capability

Programmable smart lighting

Automatic dusk to dawn lighting

Custom brackets or powdercoated columns manufactured on request

Up to 190 lumen/watt LED output

Aluminium frame and components in a powder coated black finish (RAL9005)


Mounting height of 3 – 5 metres

25 year warranty on solar panel and light fitting, 10 year warranty on batteries and electronics. Warranty covers faulty workmanship or component failure not influenced by external means\*\*





## **SLD MODULAR PRO 15W SPECIFICATION SHEET**







# **Applications**

Path and cycleways | Car parks | Private roads

#### **Technical Data**

Solar Panel Wattage	36V + 110W to 220W*
LED Output	15w (single or twin light head)
Lumen Output	Up to 2850 lm (per light head)
Battery Type	LiFeP04
Battery Specs	25.6V 18AH (460.8 Wh) (up to 4)*
Autonomy	>15 nights setting dependent
Correlated Colour Ter	mp (CCT) <b>5000K</b>
Light Source	5050 SMD LED
Recharge	Setting dependent
Mounting Height	3 - 5 metres
Mounting	60mm Spigot
Finish	Powdercoated aluminium (RAL9005)
Warranty Period	25/10 years**
SKU	SLDPR015

# Premium 24V System

The primary benefits of a 36V solar panel and 24V battery system is their increased efficiency compared to 12V systems. Higher voltage systems allow for lower current, which reduces power losses in the wiring and makes the overall system more efficient.

### Mode of Operation

Default program - The unit will operate at 30% output adjusting to 100% output when the PIR is activated, returning to 30% output when no movement is detected.

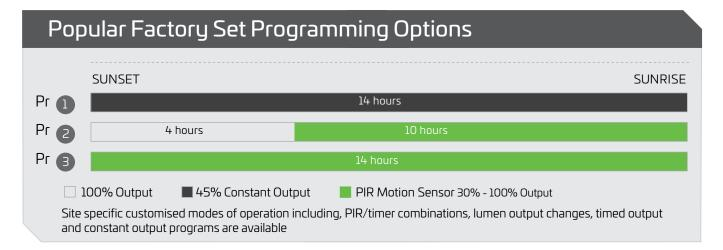
Custom Programming – Custom lighting programs to suit specific lighting requirements.

As we continue to improve the products function and/or design specifications and data provided may change without notice. Errors and omissions accepted.





## **SLD MODULAR PRO 15W SPECIFICATION SHEET**







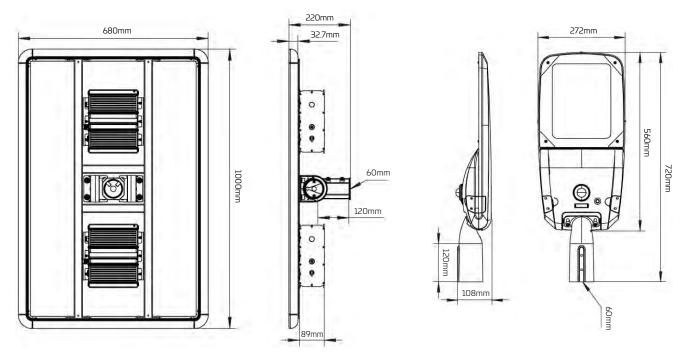
- Single Light Head
- Single Panel
- 1-2 Batteries
- Single Light Head
- **Dual Panels**
- 1-4 Batteries



- **Dual Light Head**
- Single Panel
- 1-2 Batteries
- **Dual Light Head**
- **Dual Panels**
- 1-4 Batteries

The modular combination of batteries, solar panels, and LED light fittings allows for a wider range of site-specific programming options. This "modular", site specific approach to solar lighting ensures the system will operate as designed and specified.

Outputs from 10w to 60w in either single or twin light heads are available. Constant output dusk to dawn, motion detected PIR sensor activated, or custom programmed lighting are available options.



As we continue to improve the products function and/or design specifications and data provided may change without notice. Errors and omissions accepted.





#### **SLD MODULAR PRO 15W SPECIFICATION SHEET**

#### ORIENTATE & SELECT THE SOLAR PANEL & LIGHT HEAD ANGLE

The SLD Modular PRO series is supplied with a well-designed and manufactured adjustable support bracket that is easily installed to the lighting column.

The bracket allows for 360° rotation of the panel and the light head, as well as 60° panel angle adjustment ensuring maximum photovoltaic conversion.

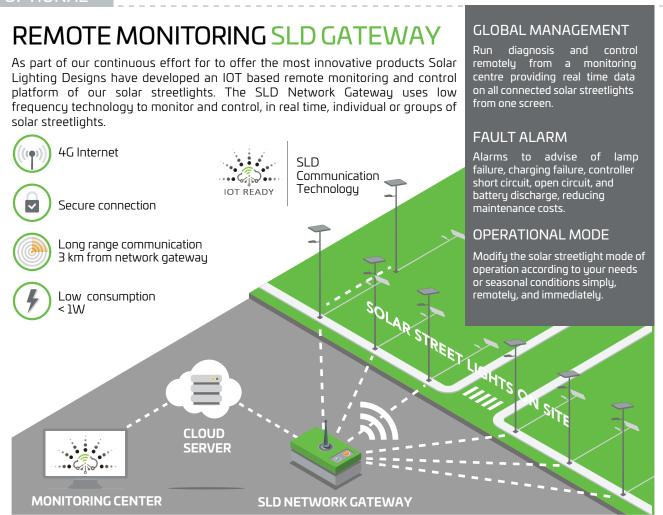


#### PIR MOTION SENSOR

The P.I.R. (Passive infrared) sensor is activated by movement, reducing light pollution and acting as an energy saving feature.



#### OPTIONAL



As we continue to improve the products function and/or design specifications and data provided may change without notice. Errors and omissions accepted.



